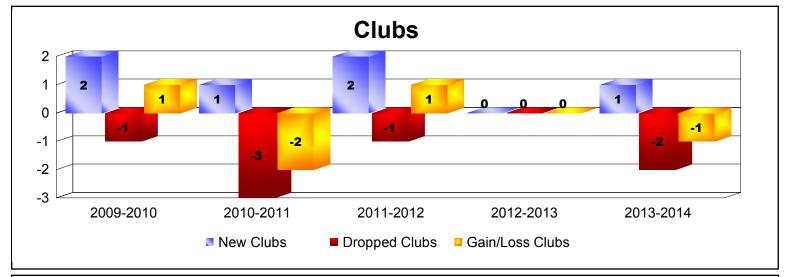
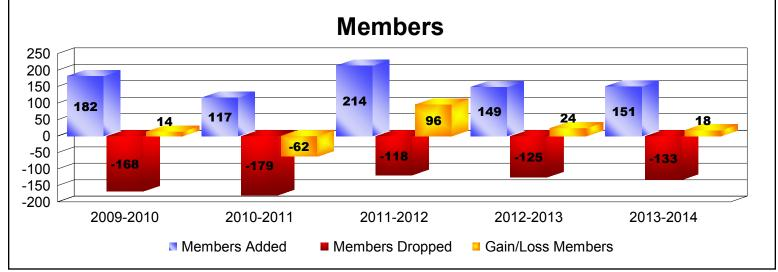
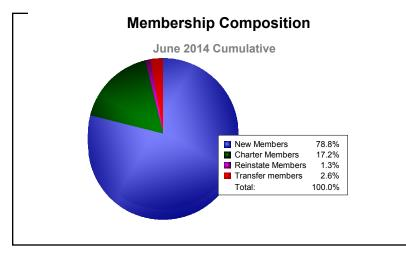
District D 2

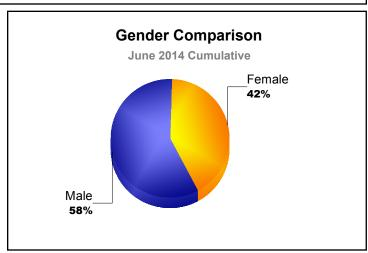
As of June 2014 Cumulative

Year	New Clubs	Dropped Clubs	Gain/ Loss Clubs	New Members	Charter Members	Reinstate Members	Transfer Members	Total Member Added	Total Members Dropped	Gain/ Loss Members
2009-2010	2	-1	1	75	42	59	6	182	-168	14
2010-2011	1	-3	-2	74	20	22	1	117	-179	-62
2011-2012	2	-1	1	119	54	41	0	214	-118	96
2012-2013	0	0	0	118	0	30	1	149	-125	24
2013-2014	1	-2	-1	119	26	2	4	151	-133	18
Average	1	-1	0	101	28	31	2	163	-145	18









MBR0065 Page 1 of 1 9/2/2014 12:32:34PM